







Participate & Get an Opportunity to Interact with Hon'ble Prime Minister Narendra Modi



"Pariksha Pe Charcha 2025"



Steps for Registration

THE INITIAL STEP - TO VISIT THE OFFICIAL WEBSITE



https://innovateindia1.mygov.in/



STEP 2: ON THE HOMEPAGE, YOU WILL SEE A LINK "PARTICIPATE NOW".



STEP 3: When you click on "Participate Now" then some options will open on your screen. In options, you will see registration by Student (self), Student (Through Teacher), Teacher, and Parent.

Rewards

Participate As Student (Participation through Teacher login) Student (Self Participation) For students of classes 6th - 12th with no access to For students of classes 6th - 12th internet or email id or mobile number Click to Participate Click to Participate Parent Teacher For Parents of school going children (classes 6th -For Teachers 12th) Click to Participate Click to Participate

STEP 1: For Participating As a Student click on Student (Self Participation) – Click to Participate

Participate As



Student (Self Participation)

For students of classes 6th - 12th



Click to Participate



Student (Participation through Teacher login)

For students of classes 6th - 12th with no access to internet or email id or mobile number

Click to Participate



Teacher

For Teachers

Click to Participate



Parent

For Parents of school going children (classes 6th - 12th)

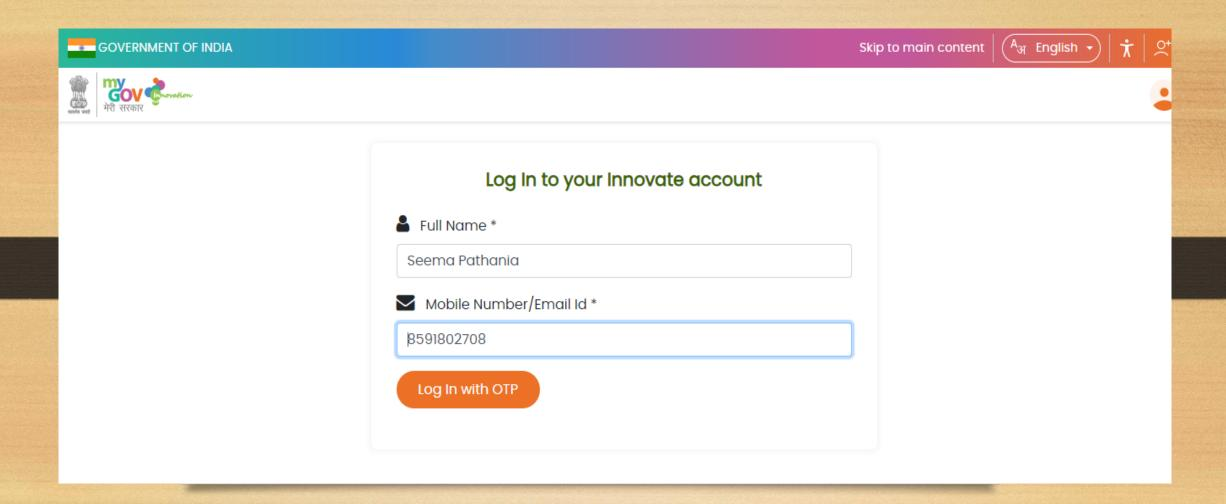
Click to Participate



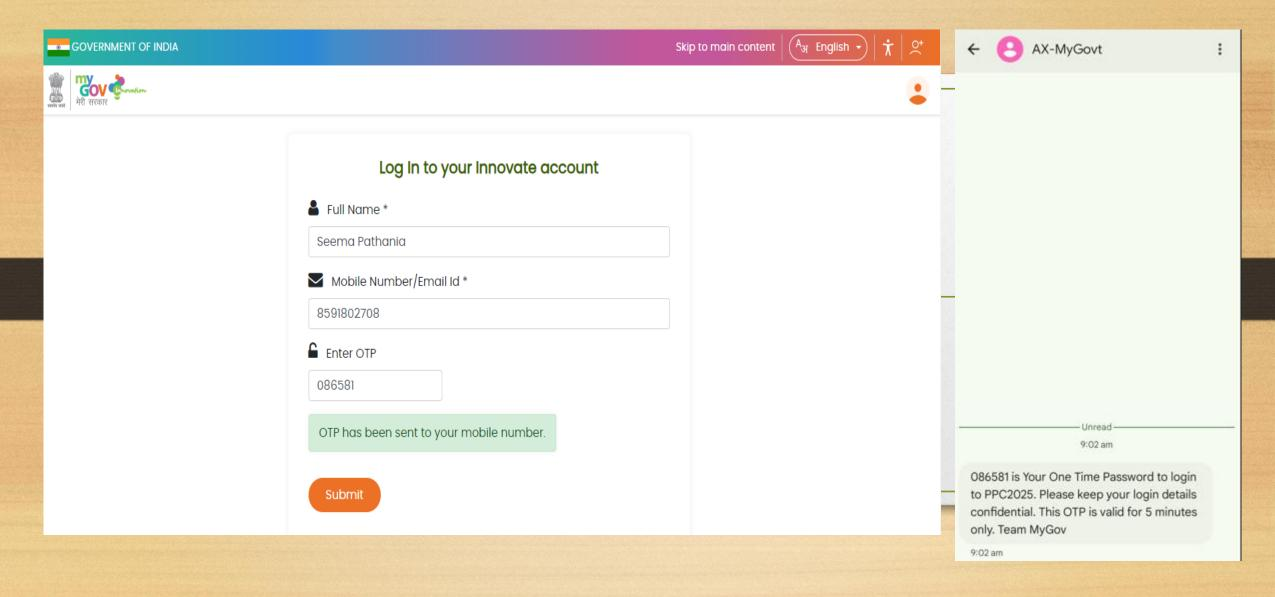
About 2500 students selected to participate in the main event will receive PPC Kits from the Ministry of Education.



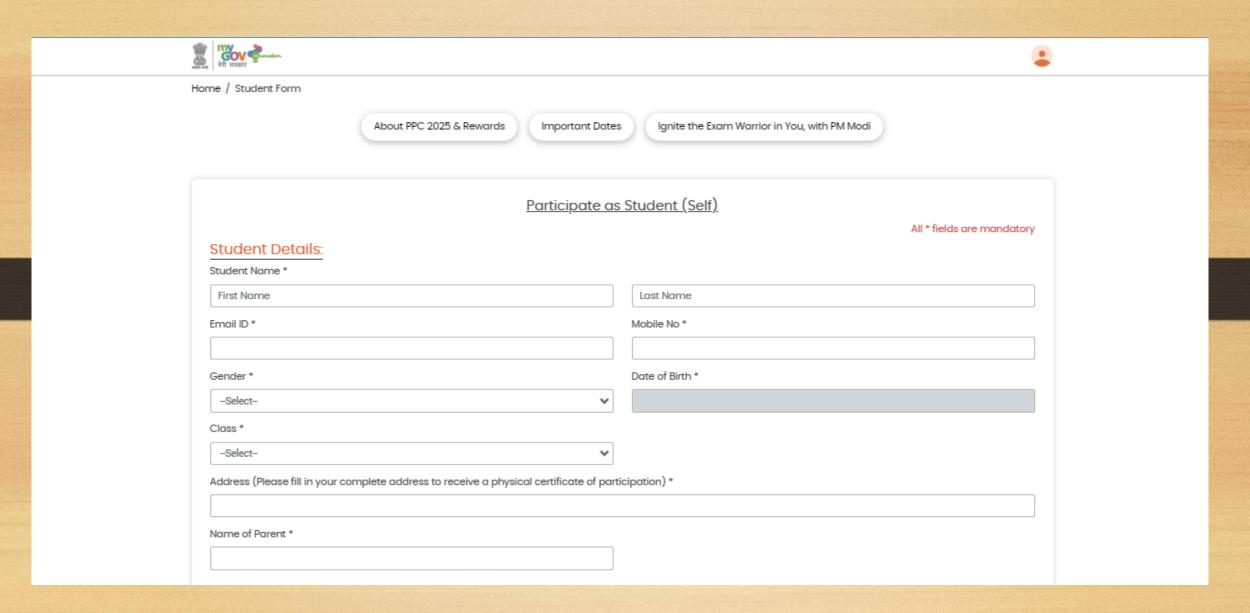
STEP 3: Enter your Full Name & Mobile No. / Email ID to login



STEP 4: Enter the OTP which you will receive on your Mobile No or Email Id.



STEP 5: Enter the Student Details



STEP 6: Fill in the School Details

School Details:		
School Name *	Board *	
	Select	~
Address *		
Country *	State/UT *	
India	Select	~
District *	Pin Code *	
Select State/UT First	•	

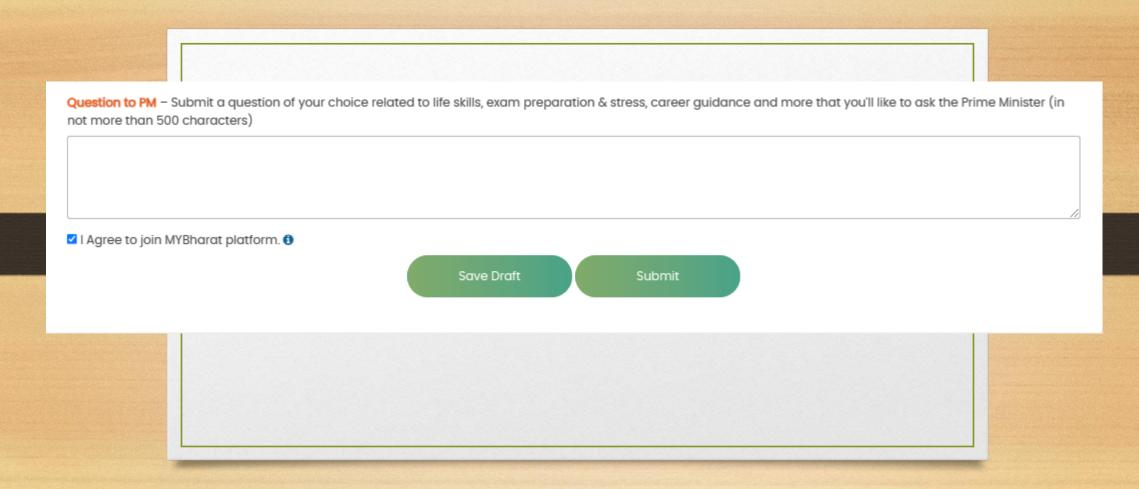
STEP 7: Fill the Response in the Activity.

Activity: 1. Which ONE of the following theme is NOT the part of curriculum (Nine Themes) in Prerana initiative by the Ministry of Education? O Shraddha and Vishwas O Navachar and Jigyasa O Satyanishtha and Shuchita O Sewa and Sanskaar 2. Which skill is a key driver for success in the modern world? O Ignorance O Adaptability Stubbornness Routine 3. Which among the following was the official slogan of the Olympics 2024? O Games Wide Open O Brotherhood Wide Open O Exercise Wide Open O Fraternity Wide Open 4. The ULLAS (Understanding of Lifelong Learning for All in Society) is a centrally-sponsored scheme by the Government of India to help_____. adults who missed formal schooling. O special children O marginalised sections of the society O street dwellers 5. The perfect study break should be like: O A nap that turns into hibernation O A quick recharge of your internal battery

O A disappearing act

O A social media marathon

Submit a Question to Hon'ble PM



STEP 1: For participating as Teacher - Click to Participate

Participate As



Student (Self Participation)

For students of classes 6th - 12th

Click to Participate



Student (Participation through Teacher login)

For students of classes 6th - 12th with no access to internet or email id or mobile number

Click to Participate



Teacher

For Teachers

Click to Participate



Parent

For Parents of school going children (classes 6th - 12th)

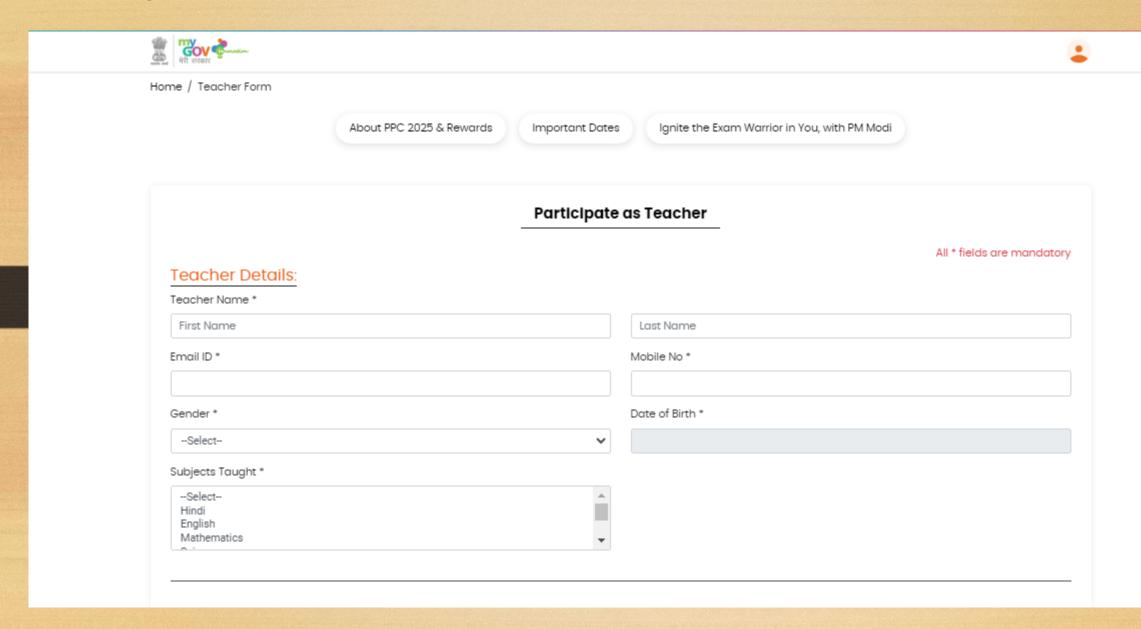
Click to Participate





About 2500 students selected to participate in the main event will receive PPC Kits from the Ministry of Education.

STEP 5: Enter The Teacher Details



STEP 6: Fill in the School Details

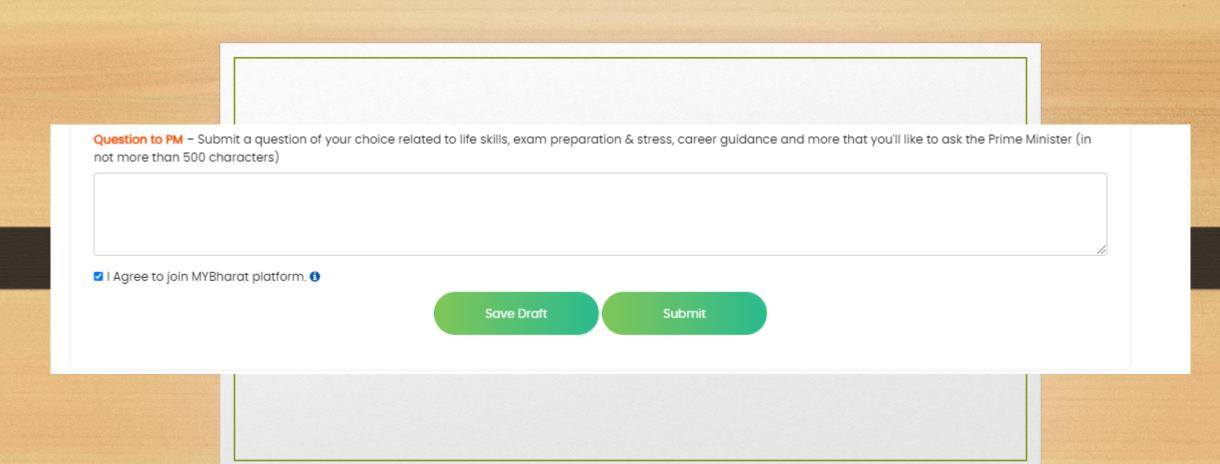
School Details:		
School Name *	Board *	
	Select	~
Address *		
Country *	State/UT *	
India	Select	~
District *	Pin Code *	
Select State/UT First	•	

STEP 7: Fill the response in the Activity.

Activity:

1. As a teacher, I must have a thorough understanding about the Prerana Programme of Ministry of Education because,
 It is an experiential and inspirational learning program for students with the best-in-class technology where heritage meets innovation. I may be deputed to attend the programme as a participant for the residential camp. This is pre-requisite to became school Principal. I may not get my next promotion without attending this programme.
2. To deal with stress of students during exam times a teacher needs to?
 Ignore students and avoid talking at all times Empathize with students and provide opportunities for interpersonal connection Only ensure that the syllabus has been completed Create a competitive environment amongst students for them to do well
3. What does it signify when a student consistently makes efforts and improves but is not able to achieve top grades?
 They lack the ability to succee Their effort and resilience contribute to their success. They are not trying hard enough to achieve perfection. They focus too much on overcoming challenges.
4. Which among the following is good for managing students' stress?
O Balanced diet O Proper and sufficient sleep O Physical activity, Yoga and Meditation in daily life O All of the above
5. How can a teacher ensure that all students are actively participating in the classroom?
Interacting with students sitting in the front rows only Encourage students to ask open-ended questions to facilitate discussion Posing questions to any students randomly Ignoring the students who do not participate

Submit a Question to Hon'ble PM



STEP 1: For Parent Participation: - Click to participate

Participate As



Student (Self Participation)

For students of classes 6th - 12th

Click to Participate



Student (Participation through Teacher login)

For students of classes 6th - 12th with no access to internet or email id or mobile number

Click to Participate



Teacher

For Teachers

Click to Participate



Parent

For Parents of school going children (classes 6th - 12th)

Click to Participate

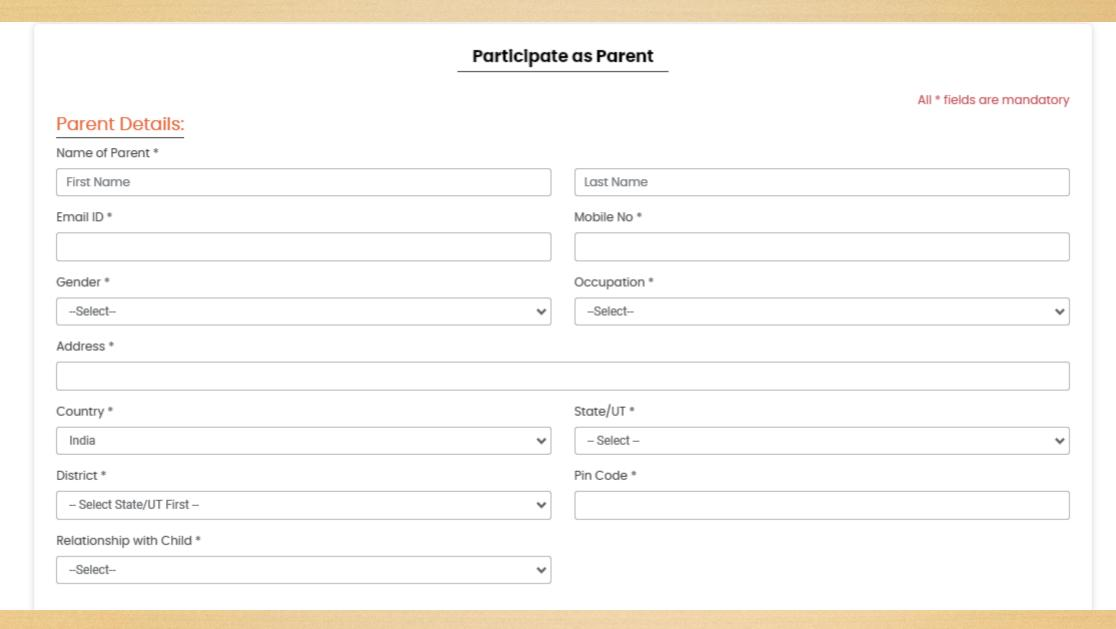




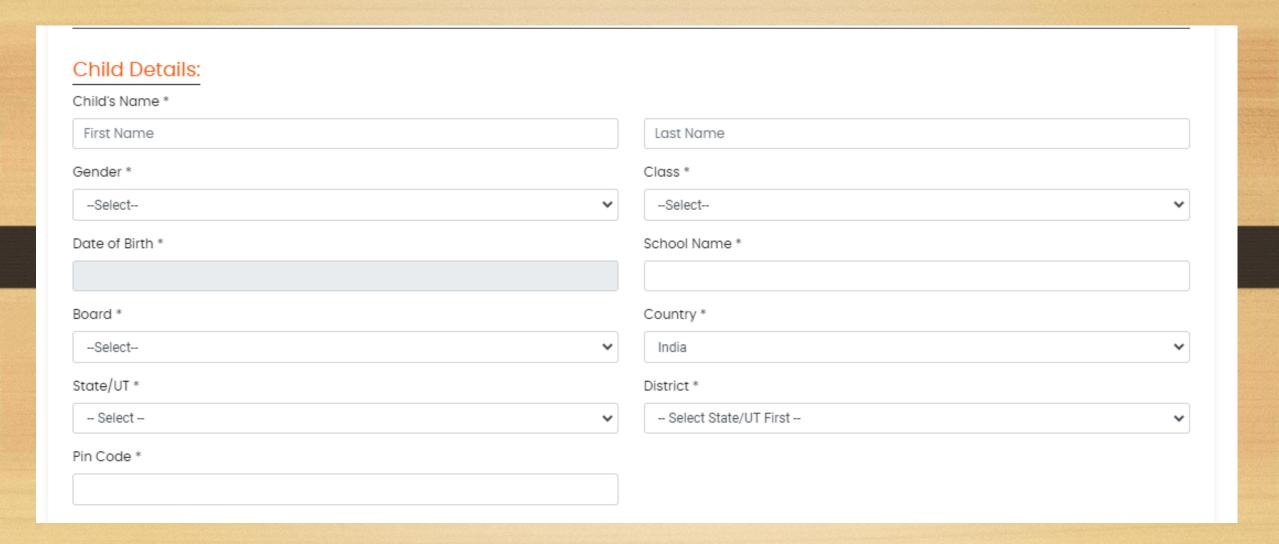
About 2500 students selected to participate in the main event will receive PPC Kits from the Ministry of Education.



STEP 5: Enter the Parent Details



STEP 6: Fill in the Child Details



STEP 7: Fill the response in the Activity.

Activity:

- 1. Your child feels nervous about their upcoming science viva voce and says, "I'm going to mess it up." How should you respond?
- You should have practiced more!
- O Let's rehearse together. See how it can be improved!
- O It's okay to fail sometimes.
- O If you don't do well, it's not a big deal.
- 2. As a parent what can be done to keep your children motivated throughout their exam?
- O Establish reasonable objectives along with them
- O Provide financial incentives for excellent grades
- O Stress the negative effects of failure
- O Let them manage their own motivation
- 3. Child struggles to complete a math assignment and seems frustrated.



How can you best assist them?

- O Tell them to work harder on their own
- O Sit with them to encourage
- O Scold them for not paying attention in class
- O Suggest they skip mathematics for now
- 4. Best motivation technique you use for your children
- O Encourage and praise the child for her/his performance
- O Set clear goals to achieve good marks and only study
- O Give examples of other children to motivate them
- O Focus solely on the results and ask them to study
- 5. What should parents do when their child shows signs of exam anxiety?
- O Ignore their worries
- O Listen sympathetically and reassure them
- O Encourage them to concentrate more on their studies
- O Compare your own test-taking experiences

STEP 1: For Student (Participation through Teacher login): - Click to participate

Participate As



Student (Self Participation)

For students of classes 6th - 12th

Click to Participate



Student (Participation through Teacher login)

For students of classes 6th - 12th with no access to internet or email id or mobile number

Click to Participate



Teacher

For Teachers

Click to Participate



Parent

For Parents of school going children (classes 6th - 12th)

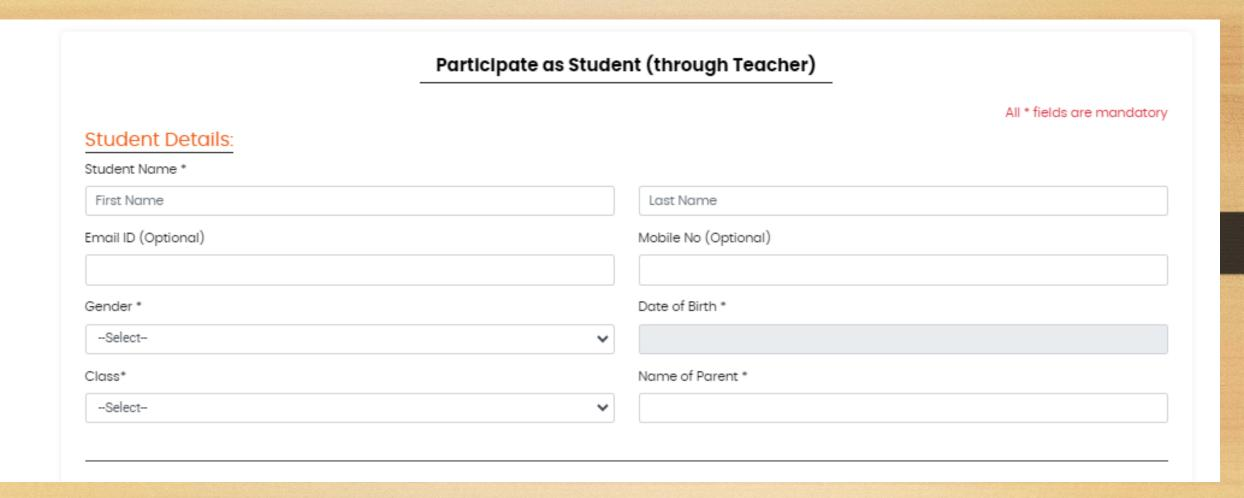
Click to Participate



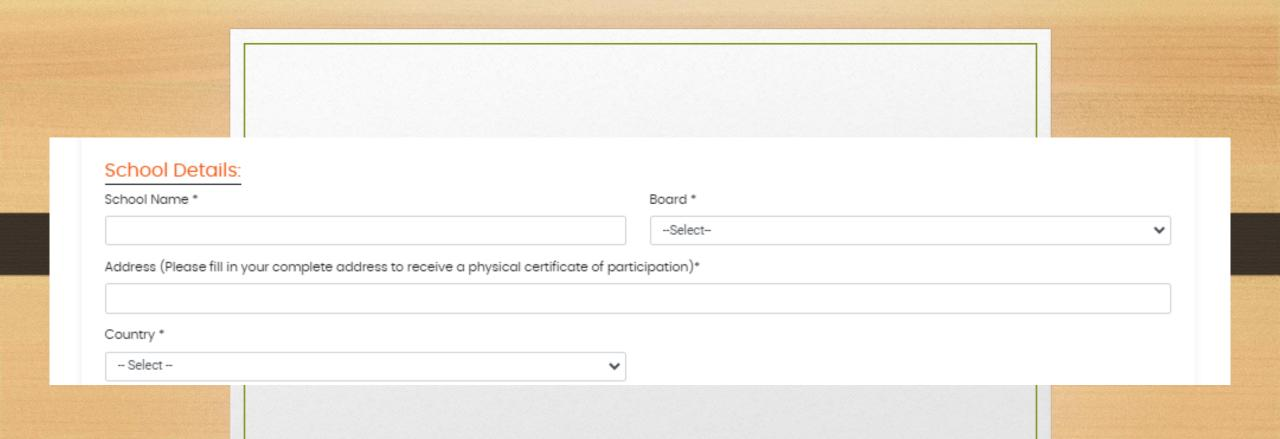
About 2500 students selected to participate in the main event will receive PPC Kits from the Ministry of Education.



STEP 5: Enter The Student Details (Through Teacher)



STEP 6: Fill in the School Details



STEP 7: Fill the response in the Activity.

Activity:

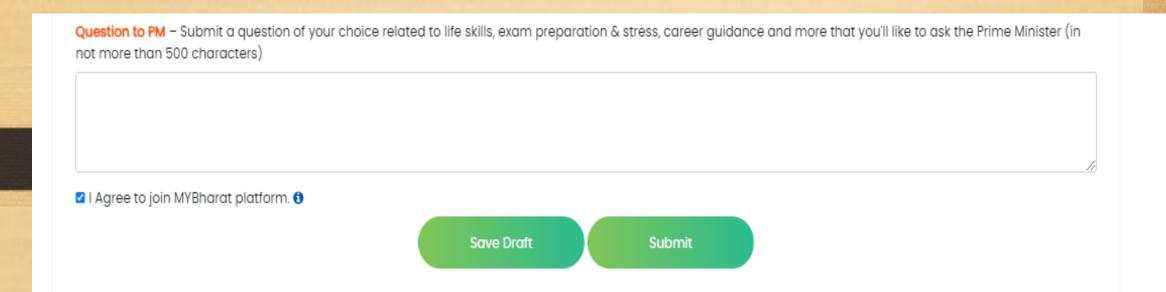
- 1. Your child feels nervous about their upcoming science viva voce and says, "I'm going to mess it up." How should you respond?
- You should have practiced more!
- O Let's rehearse together. See how it can be improved!
- O It's okay to fail sometimes.
- O If you don't do well, it's not a big deal.
- 2. As a parent what can be done to keep your children motivated throughout their exam?
- O Establish reasonable objectives along with them
- O Provide financial incentives for excellent grades
- O Stress the negative effects of failure
- O Let them manage their own motivation
- 3. Child struggles to complete a math assignment and seems frustrated.



How can you best assist them?

- O Tell them to work harder on their own
- O Sit with them to encourage
- O Scold them for not paying attention in class
- O Suggest they skip mathematics for now
- 4. Best motivation technique you use for your children
- O Encourage and praise the child for her/his performance
- O Set clear goals to achieve good marks and only study
- O Give examples of other children to motivate them
- O Focus solely on the results and ask them to study
- 5. What should parents do when their child shows signs of exam anxiety?
- O Ignore their worries
- O Listen sympathetically and reassure them
- O Encourage them to concentrate more on their studies
- O Compare your own test-taking experiences

Submit a Question to Hon'ble PM



No need to resubmit the school details if registering student through teacher login

